Rotary Position Technology Absolute Encoders, Multiturn

Absolute, Multiturn Type RM-99 (Shaft) / RM-100 (Blind Hollow Shaft)

SSI



Bearing-Lock





High rotational

speed





Hiah IP



capacity











Shock/vibration

Reverse polarity Surface protection salt spray-tested optional

Reliable

- · Sturdy bearing construction in Bearing-Lock design for resistance against vibration and installation errors.
- · Without gear and without battery, thanks to the Energy Harvesting technology





c(VL)us







Insensitive

- · Reduced number of components ensures magnetic insensitivity.
- IP67 protection and wide temperature range –40 °C to +85 °C.

Application Oriented

- Absolute accuracy ±1 °.
- Repeat accuracy ±0.2°.
- · Short control cycles, clock frequency with SSI up to 2 MHz.
- · Max. resolution 38 bit (14 bit ST + 24 bit MT).

Mechanical Characteristics:

Max. speed:

Shaft or blind hollow shaft version: Without shaft seal (IP65):

Shaft or blind hollow shaft version: With shaft seal (IP 67):

6000 RPM

3000 RPM (continous) 4000 RPM

2000 RPM (continous)

Starting torque (68 °F | 20 °C):

Without shaft seal (IP65): < 1.0 oz - in (0.007 Nm) < 1.4 oz - in (0.01 Nm) With shaft seal (IP67):

Shaft load capacity:

Radial: 9 lbs (40 N) 4.5 lbs (20 N) Axial:

Weight: approx. 0.44 lbs (0.2 kg)

Protection acc. to EN 60529: IP65/IP67

-40 to +185 °F (-40 to +85 °C) Working temperature:

Materials:

Shaft / Hollow shaft: Flange: Housing:

Shock resistance acc. to EN 60068-2-27:

stainless steel aluminum zinc die-cast

250 g (2,500 m/s²), 6 ms Vibration resistance acc. to EN 60068-2-6: 30 g (300 m/s²), 10 - 2,000 Hz

B1027 F75

Absolute, Multiturn Type RM-99 (Shaft) / RM-100 (Blind Hollow Shaft)

SSI

General Electrical Characteristics:

Power supply	10 - 30 VDC
Current consumption (no load):	max. 40 mA,
Reverse polarity protection at power supply (+V):	yes
Short-circuit protected outputs:	yes ¹⁾
e1 compliant acc. to (pending):	EU guideline 2009/19/EC (acc. to EN 55025, ISO 11452 and ISO 7637)
UL approval:	file E356899
CE compliant acc. to:	EMC guideline 2014/30/EU RoHS guideline 2011/65/EU

 $^{^{1)}=}$ short circuit protection to ${f 0V}$ or to output when power supply correctly applied.

Interface Characteristics SSI:

Output driver:	RS485 transceiver type
Permissible load / channel:	max. +/- 30 mA
Signal high:	typ 3.8 V
Signal level low with $I_{Load} = 20 \text{ mA}$:	typ 1.3 V
Resolution singleturn:	10 - 14 bit
Absolute accuracy 2):	±1°
Repeat accuracy:	±0.2°
Number of revolutions (multiturn):	max. 24 bit
Code:	binary or gray
SSI clock rate:	50 kHz - 2 MHz
Data refresh rate:	2 ms
Monoflop time:	≤15 µs

Note: If the clock cycle starts within the monoflop time a second data transfer begins with the same data. If the clock cycle starts after the monoflop time the cycle begins with the new values. The update rate is dependent on the clock speed, data length and monoflop time.

SET Input:

Input characteristics:	active HIGH
Input type:	comparator
Signal level high:	min. 60% of +V (supply voltage), max: +V
Signal level low:	max. 30% of +V (supply voltage)
Input current:	< 0.5 mA
Min. pulse duration (SET):	10 ms
Input delay:	1 ms
New position data readable after:	1 ms
Internal processing time:	200 ms

The encoder can be set to zero at any position by means of a HIGH signal on the SET input. Other preset values can be factory-programmed. The SET in put has a signal processing time of approx. 1 ms, after which the new position data can be read via SSI or BiSS. Once the SET function has been triggered, the encoder requires an internal processing time of typ. 200 ms; during this time the power supply must not be switched off.

The SET function should be carried out while the encoder is at rest.

If this input is not used, it should be connected to 0 V (Encoder ground GND) in order to avoid interferences.

DIR Input:

Direction input: A HIGH signal switches the direction of rotation from the default cw to ccw. This inverted function can also be factory-programmed. If this input is not used, it should be connected to 0 V (Encoder ground GND)in order to avoid interferences.

Response time (DIR input) 1ms

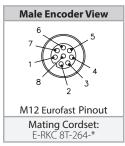
Power-On Delay:

After Power-ON the device requires a time of approx. 150 ms before valid data can be read.

Hot plugging of the encoder should be avoided.

GND (0 V) DIR **Connection Type:** V+ +Clock -Clock +Data - Data **SET** PE Shield WH BN PK BU RD GN YF GY Cable: M12 pin: 2 3 8 PH

Wiring Diagrams:



^{*} Length in meters.

 $^{^{2)}}$ = over the entire tempetature range.

SSI

Absolute Encoders

Absolute, Multiturn Type RM-99 (Shaft) / RM-100 (Blind Hollow Shaft)

Part Number Key: RM-99 Shaft Version

Α	В	С		D	E1	E2		F
RM-99S	6	С	-	3C	105	12M	-	H1181

Α	Туре
RM-99S	Ø 39 mm, Shaft w/ Flat, IP67 Shaft Seal
RM-99T	Ø 39 mm, Shaft w/ Flat, IP65 Shaft Seal

В	Shaft (Ø x L)				
6	Ø 6 mm x 12.5 mm				
8	Ø 8 mm x 15 mm				
10	Ø 10 mm x 20 mm				
A0	Ø 1/4" x 1/2"				

С	Flange				
С	Ø 36 mm Clamping Flange				
S	Ø 36 mm Servo Flange				

D	Voltage Supply and Output Type
3C	10 - 30 VDC, SSI (Gray Code)
5C	10 - 30 VDC, SSI (Binary Code)

E1	Resolution (singleturn)	
105	10 bit	
125	12 bit	
135	13 bit	
145	14 bit	

E2		Resolution (multiturn)
12M	12 bit	
16M	16 bit	
20M	20 bit	
24M	24 bit	

_				
	F Type of Connection			
	H1181	Radial 8-pin M12 Eurofast Connector		
	H1481	Axial 8-pin M12 Eurofast Connector		
	C1M	Radial Cable (1m PUR)		
	CA1M	Axial Cable (1m PUR)		

Part Number Key: RM-100 Blind Hollow Shaft Version

Α	В	С		D	E1	E2		F
RM-100B	6	Е	-	3C	105	12M	-	H1181

Α	Туре
RM-100B	Ø 39 mm, Blind Hollow Shaft, IP67 Shaft Seal
RM-100C	Ø 39 mm, Blind Hollow Shaft, IP65 Shaft Seal

В	Bore (18.5 mm insertion depth)
6	Ø 6 mm
8	Ø 8 mm
10	Ø 10 mm
A0	Ø 1/4''

С	Flange
Е	Ø 46 mm Flange w/ Slotted Flex Mount
Т	Flange w/ Long Torque Stop

D	Voltage Supply and Output Type
3C	10 - 30 VDC, SSI (Gray Code)
5C	10 - 30 VDC, SSI (Binary Code)

E1	Resolution (singleturn)
105	10 bit
125	12 bit
135	13 bit
145	14 bit

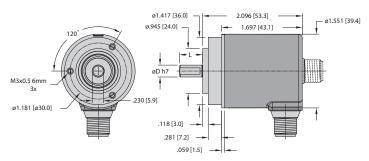
E2	Resolution (multiturn)
12M	12 bit
16M	16 bit
20M	20 bit
24M	24 bit

F	Type of Connection
H1181	Radial 8-pin M12 Eurofast Connector
H1481	Axial 8-pin M12 Eurofast Connector
C1M	Radial Cable (1m PUR)
CA1M	Axial Cable (1m PUR)

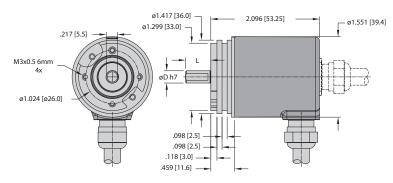
SSI

Dimensions: RM-99 Shaft Version

RM-99 Flange C Connection H1181 & H1481

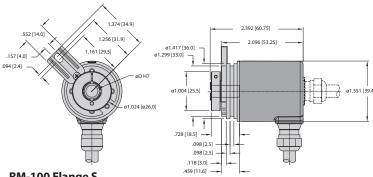


RM-99 Flange S Connection C1M & CA1M

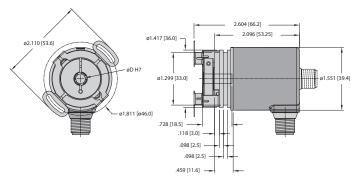


Dimensions: RM-100 Blind Hollow Shaft Version

RM-100 Flange T Connection C1M & CA1M



RM-100 Flange S Connection H1181 & H1481



Mounting Advice:

The flanges and shafts of the encoder and drive should not be rigidly coupled together at the same time. We recommend the use of suitable couplings (see page G1, Accessories).